

#### **FUND FACTS**

Net Assets<sup>1</sup> £85.7m

Share Price<sup>2</sup> 627.50p

NAV per Share<sup>1</sup> 727.62p

Discount to NAV

Dividend Yield<sup>3</sup> 2.71%

Structure
Closed Ended Investment Trust
Company

Inception Date
18 December 2002

**ISIN** GB0032273343

BEMO LN

Base Currency GBP

Benchmark<sup>4</sup> MSCI EM EMEA

Management Fee (p.a.) 0.75%

Ongoing Charges (p.a.) 1.59%

PORTFOLIO MANAGERS

Matthias Siller, CFA 26 years of experience

Adnan El-Araby, CFA 14 years of experience

### **NOVEMBER 2024 / FACTSHEET**

## **OBJECTIVE**

Barings Emerging EMEA Opportunities PLC is an actively managed equity strategy. The Company's investment objective is to achieve capital growth, principally through investment in emerging and frontier equity securities listed or traded on Eastern European, Middle Eastern and African (EMEA) securities markets.

### **STRATEGY**

The Company aims to harness the long-term growth and income potential of Emerging EMEA. It is managed by one of the region's most experienced and best-resourced investment teams, using fundamental, bottom-up analysis.

### **MARKET OPPORTUNITY**

- **Income diversifier:** the Company aims to deliver both income and long-term growth potential, accessing markets with compelling dividend prospects.
- **Undiscovered growth:** the broad investment focus provides exposure to a large opportunity set in high growth areas underrepresented in global portfolios.
- High conviction: concentrated exposure to 30 60 of the very best ideas we can find across the Emerging EMEA region - with a strong focus on environmental, social and governance (ESG) factors.

PERFORMANCE (%)	Ordinary Shares (Gross of Fees)	Ordinary Shares (Net of Fees)	Benchmark <sup>4</sup>
Year to Date	15.32	13.63	5.01
1 Year	21.36	19.42	9.25
3 Years	-2.52	-4.08	-4.74
5 Years	-0.57	-2.11	-2.91
10 Years	5.94	4.33	2.17
Since Inception	10.01	8.39	7.52

ROLLING 12 MONTH PERFORMANCE (%)	Ordinary Shares (Gross of Fees)	Ordinary Shares (Net of Fees)	Benchmark <sup>4</sup>
30/09/2023 - 30/09/2024	19.24	17.33	8.46
30/09/2022 - 30/09/2023	2.12	0.49	-3.40
30/09/2021 - 30/09/2022	-28.71	-29.85	-20.08
30/09/2020 - 30/09/2021	38.64	36.56	33.33
30/09/2019 - 30/09/2020	-21.14	-22.30	-22.58

PAST PERFORMANCE IS NOT NECESSARILY INDICATIVE OF FUTURE RESULTS. An investment entails a risk of loss. Returns for periods greater than one year are annualized.

- Net Asset Value is Shareholders' funds expressed as an amount per individual Ordinary Share. Shareholders' funds are the total value of all the Company's assets, at current market value, having deducted all liabilities and prior charges at their fair value.
- 2. Share price is the mid-market price at market close and is determined by stock market supply and demand.
- Dividend Yield is calculated using the Company's latest full year dividend expressed as a percentage of the share price.
- The benchmark is the MSCI EM EMEA Index. Prior to the 16 November 2020, the benchmark was the MSCI EM Europe 10/40 Index.

Baring Emerging Europe PLC was launched on the 18 December 2002. As of 16 November 2020, the Company changed its investment policy and objective and was renamed Barings Emerging EMEA Opportunities PLC. For further details please visit www.bemoplc.com



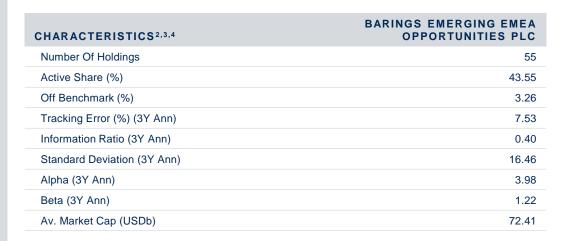
## **EQUITY PLATFORM**<sup>1</sup>

Barings manages \$431+ billion of equities, fixed income, real estate and alternative assets globally

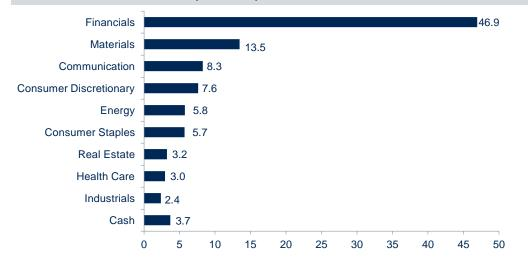
We focus on building highconviction, research-driven equity solutions for our clients. We have a long history of being early investors in new and established markets

- · Global Equities
- Emerging Markets Equities
- · Small-Cap Equities

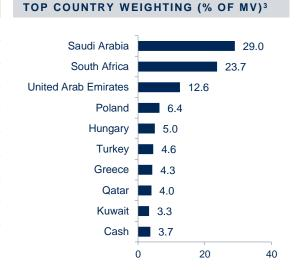
Equities investor base includes financial institutions, pensions, foundations and endowments and wholesale distributors



## TOP SECTOR WEIGHTINGS (% OF MV)3



## TOP HOLDINGS (% OF MV)3 AL RAJHI BANK 7.13 NASPERS LTD 5.25 CAPITEC BANK HOLDINGS LTD 4.40 FIRSTRAND LTD 4.33 **QATAR NATIONAL BANK QPSC** 3.43 OTP BANK NYRT 3.07 SAUDI NATIONAL BANK 2.97 ADNOC DRILLING CO PJSC 2.94 SAUDI BASIC INDUSTRIES 2.92



1. Barings assets as of September 30, 2024.

NATIONAL BANK OF KUWAIT

- 2. Risk statistics based on gross performance.
- 3. As of 30 November 2024.
- 4. Refer to glossary on our website for definitions of terms. Characteristics are subject to change.

2.88

# **Barings Emerging EMEA Opportunities PLC**



## MANAGER'S COMMENTS NOVEMBER 2024

### PERFORMANCE SUMMARY

EMEA equities were down 1.7% in November and against this backdrop the portfolio outperformed the benchmark by 0.4% (in USD). The decisive outcome of the American presidential election significantly influenced global equity performance this month, with US markets markedly outperforming others worldwide.

Within the EMEA universe, the Turkish market rebounded from recent volatility and was the strongest performer, as the market once again enthused over the prospect of rate cuts amidst a deceleration in headline inflation that could potentially boost margins for the banks and reignite credit growth. Hungary, led by OTP bank, also performed well on the back of the bank's resilience to potential ECB rate cuts and at the prospect of a resolution to the Ukraine/Russia conflict.

The UAE also posted positive absolute returns as continued structural reforms and both tourism and population growth led to outperformance in the energy, real estate, and financials sectors.

South Africa was down the most, largely reflecting weakness in the materials sector. After touching an all-time high on the 30th October 2024, the gold price sold off on the back of a stronger dollar and higher bond yields impacting the precious metal players.

Sector wise, performance was relatively mixed with utilities the worst performing sector led almost entirely by Saudi Arabian ACWA followed by overall weakness in the materials sector. The materials sector was led down following the Trump presidential victory and the ensuing strong dollar in addition to a re-pricing of China trade and tariff risks. Weaker than expected production numbers reported by Goldfields exacerbated performance dragging its peers down whilst PGM player, Anglo American Platinum, sold off following an accelerated book build by its parent company.

Saudi Arabian IT companies continued to perform well as did the UAE real estate names, whilst energy was the strongest sector in absolute terms, led exclusively by ADNOC drilling.

Relative return for the portfolio was positive. On a country and sector basis, stock selection was the primary driver of relative returns.

Saudi Arabia, Greece and the UAE were the largest contributors to positive relative returns, partially offset by negative attribution from Poland and Kuwait. Sector wise, utilities and financials added to performance with materials and consumer discretionary detracting.

The largest contributor to performance was our underweight in Saudi utility and water company, ACWA Power (-20.9% in USD). The company significantly missed third quarter results and with already elevated valuation and no tangible guidance from management, the stock sold off aggressively.

Within financials, Abu Dhabi Commercial Bank (+12.1% in USD), another overweight position, continued its strong performance from October, as investors continue to reward the bank's medium term target guidance after posting solid third quarter earnings. In addition, the stock benefitted from reports of a potential bid for hospital operator, NMC and potential recoveries for this exposure, which the bank had historically provided losses against.

Our overweight in Hungarian lender OTP (+8.8% in USD) was a strong contributor as the stock approached all-time highs. Undemanding valuation for a bank offering low sensitivity to declining ECB rate, attractive valuation with a diversified portfolio and improving macroeconomic conditions, proved too difficult for investors to ignore.

In the UAE, ADNOC drilling (+4.3% in USD), an overweight position, continued to perform well on the back of management's strong execution in addition to the shale opportunity.

Our overweight in Saudi Arabian telecoms company, Etihad Etisalat (+6.5% in USD), was another notable contributor as the shares performed well on the back of the company gaining market share in the increasingly digitalized Saudi economy and the prospect of a formal dividend policy.

The materials sector detracted most from overall performance. Polish miner KGHM (-16.0% in USD) sold off on the expectation that potential international trade disputes would have a negative impact on global industrial production and investment. Additionally, KGHM, being a state-controlled and high-cost producer, is highly susceptible to fluctuations in global copper prices. These vulnerabilities are compounded by management's reluctance to optimize its operational portfolio and decrease investment in areas like renewable energy. Our overweight in South African gold miners, Goldfields (-13.6% in USD) and AngloGold Ashanti (-9.7% in USD) and PGM player Impala Platinum (-13.5% in USD) took away from returns on the back of the strong dollar.

We participated in the IPO of UAE based hypermarket operator, Lulu (-12.3% in USD), with operations across the GCC markets. Whilst the initial stock performance was underwhelming and took away from relative returns, we believe in the company's franchise value and the long-term structural investment case of store expansion across its key markets, particularly in Saudi Arabia.

## **Barings Emerging EMEA Opportunities PLC**



## MANAGER'S COMMENTS NOVEMBER 2024

### STRATEGY

We remain focused on unrecognised growth, and we continue to seek out bottom-up investment opportunities where the future earnings potential is not fully reflected in the current share price.

In the short term, the EMEA region will remain connected to shifts in global sentiment regarding the direction of interest rates, the fight against inflation and global growth prospects, nevertheless, the EMEA region has a range of unique companies and drivers.

### **OUTLOOK**

The resounding victory for the Republican Party in the US elections, coupled with Donald Trump's assertive tariff policies, poses significant challenges for emerging markets reliant on global investment inflows and export-driven growth. Concurrently, escalating geopolitical tensions and increased defense expenditures are likely to strain US dependent economies, which are already coping with political instability and declining consumer confidence.

From a European perspective, nations such as Poland, Greece, and Turkey display favourable growth potential, robust public finances, and a steadfast commitment to defense expenditures and military capability. These countries often benefit from a more stable political climate and an independent monetary policy framework. In terms of Emerging Markets, we project that Emerging Europe will experience reduced impact from global trade conflicts while capitalizing on nearshoring opportunities. Furthermore, the new U.S. administration's diplomatic efforts towards Russia, aimed at addressing the conflict stemming from Russia's aggression in Ukraine, are expected to enhance the investment appeal of Emerging European equity markets and bolster the region's growth prospects.

The pace at which Turkey's rate of inflation declines will dictate the Central bank's interest rate policy which creates uncertainty over the outlook for the economy and Turkey's equity market.

The outlook for the GCC region continues to be clouded by the geopolitics and the volatility in the price of crude creating uncertainty around the pace of capital investments. Our focus will continue to be on researching and investing in companies with a compelling earnings profile that have a consistent track record in creating shareholder value regardless of the macroeconomic backdrop.

Finally, South Africa risk premium could fall further if the GNU can execute on its promises of structural reform and kick start a sustainable economic recovery.

We believe EMEA equity markets are well situated to benefit from an increase in investor attention against a backdrop of favourable domestic dynamics and a range of diverse company specific opportunities.

## **Barings Emerging EMEA Opportunities PLC**



## **Key Risks:**

- · Regional Funds have a narrower focus than those which invest broadly across markets and are therefore considered to be more risky.
- Emerging markets or less developed countries may face more political, economic or structural challenges than developed countries. Coupled with less developed regulation, this means your money is at greater risk
- Russia and the region pose special risks such as, economic and political unrest, lack of a transparent and reliable legal system, lower standards of
  corporate governance and an under developed process for enforcing legal ownership of investments
- Derivative instruments can make a profit or a loss and there is no guarantee that a financial derivative contract will achieve its intended outcome.

  The use of derivatives can increase the amount by which the Fund's value rises and falls and could expose the Fund to losses that are significantly greater than the cost of the derivative as a relatively small movement may have a larger impact on derivatives than the underlying assets
- Debt securities are subject to risks that the issuer will not meet its payment obligations (ie, default). Low rated (high yield) or equivalent unrated debt securities of the type in which the fund will invest generally offer a higher return than higher rated debt securities, but also are subject to greater risks that the issuer will default.
- Changes in exchange rates between the currency of the Fund and the currencies in which the assets of the Fund are valued can have the effect of increasing or decreasing the value of the Fund and any income generated

Baring Asset Management Limited - 20 Old Bailey, London, EC4M 7BF, United Kingdom

Authorized and regulated by the Financial Conduct Authority CONTACT US: +44 (0) 333 300 0372 (This is a low cost number) Telephone calls may be recorded and monitored www.barings.com



### TO LEARN MORE PLEASE CONTACT YOUR LOCAL BARINGS TEAM

## EMEA based enquiries: emea.info@barings.com

Any forecasts in this document are based upon Barings opinion of the market at the date of preparation and are subject to change without notice, dependent upon many factors. Any prediction, projection or forecast is not necessarily indicative of the future or likely performance. Investment involves risk. The value of any investments and any income generated may go down as well as up and is not guaranteed by Barings or any other person. **PAST PERFORMANCE IS NOT NECESSARILY INDICATIVE OF FUTURE RESULTS**. Any investment results, portfolio compositions and or examples set forth in this document are provided for illustrative purposes only and are not indicative of any future investment results, future portfolio composition or investments. The composition, size of, and risks associated with an investment may differ substantially from any examples set forth in this document. No representation is made that an investment will be profitable or will not incur losses. Where appropriate, changes in the currency exchange rates may affect the value of investments. Prospective investors should read the offering documents for the details and specific risk factors of any Fund discussed in this document.

Barings is the brand name for the worldwide asset management and associated businesses of Barings LLC and its global affiliates. Barings Securities LLC, Barings (U.K.) Limited, Barings Australia Pty Ltd, Barings Australia Property Pty Ltd, Gryphon Capital Investments Pty Ltd Barings Japan Limited, Baring Asset Management Limited, Baring International Investment Limited, Baring Fund Managers Limited, Baring International Fund Managers (Ireland) Limited, Baring Asset Management (Asia) Limited, Baring SICE (Taiwan) Limited, Baring Asset Management Switzerland Sarl, Baring Asset Management Korea Limited, Barings Singapore Pte Ltd and Baring Asset Management Limited (DIFC Branch) – regulated by the DFSA, each are affiliated financial service companies owned by Barings LLC (each, individually, an "Affiliate"), together known as "Barings." Some Affiliates may act as an introducer or distributor of the products and services of some others and may be paid a fee for doing so.

#### NO OFFER:

The document is for informational purposes only and is not an offer or solicitation for the purchase or sale of any financial instrument or service in any jurisdiction. The material herein was prepared without any consideration of the investment objectives, financial situation or particular needs of anyone who may receive it. This document is not, and must not be treated as, investment advice, an investment recommendation, investment research, or a recommendation about the suitability or appropriateness of any security, commodity, investment, or particular investment strategy, and must not be construed as a projections or predictions.

In making an investment decision, prospective investors must rely on their own examination of the merits and risks involved and before making any investment decision, it is recommended that prospective investors seek independent investment, legal, tax, accounting or other professional advice as appropriate.

Unless otherwise mentioned, the views contained in this document are those of Barings. These views are made in good faith in relation to the facts known at the time of preparation and are subject to change without notice. Individual portfolio management teams may hold different views than the views expressed herein and may make different investment decisions for different clients. Parts of this document may be based on information received from sources we believe to be reliable. Although every effort is taken to ensure that the information contained in this document is accurate, Barings makes no representation or warranty, express or implied, regarding the accuracy, completeness or adequacy of the information.

Target and projected returns are derived from Barings' proprietary model, which contain a number of assumptions and judgements about (including future projections of one month term SOFR rates as projected by forward curves at time of preparation, prepayment of a certain percentage of the overall model portfolio, and market interest rate for the loans that comprise the model portfolio, among others) that Barings believes are reasonable under the circumstances. Generally, our assumptions include construction projects proceeding according to plan, no modeled losses, and no adverse macroeconomic events, among others. However, there can be no assurance that such assumptions will prove to be accurate, and the actual realized returns will depend on, among other factors, future operating results, interest rates, economic and market conditions, and the value of the underlying assets at the time of disposition, any related transaction costs and the timing and manner of disposition, all of which may differ from the assumptions on which targets and projections are based and therefore, the actual results achieved may vary significantly from the targets and projections, and the variations may be material. We would be happy to provide you with the risks related to hypothetical performance information at your request.

#### OTHER RESTICTIONS

The distribution of this document is restricted by law. No action has been or will be taken by Barings to permit the possession or distribution of the document in any jurisdiction, where action for that purpose may be required. Accordingly, the document may not be used in any jurisdiction except under circumstances that will result in compliance with all applicable laws and regulations.

Any service, security, investment or product outlined in this document may not be suitable for a prospective investor or available in their jurisdiction.

Any information with respect to UCITS Funds is not intended for U.S. Persons, as defined in Regulation S under the U.S. Securities Act of 1933, or persons in any other jurisdictions where such use or distribution would be contrary to law or local regulation.

This is not an offer to sell or an invitation to apply for any product or service of Barings and is by way of information only. Before investing in any product we recommend that retail investors contact their financial adviser.

The Key Information Document (KIID) or Key Information Document (KID) must be received and read before investing. All other relevant documents relating to the product such as the Report and Accounts and the Prospectus should also be read. The information in this document does not constitute investment, tax, legal or other advice. Compensation arrangements under the Financial Services and Markets Act 2000 of the United Kingdom will not be available in respect of any offshore funds.

The KID is available on the relevant product page of www.barings.com and is available in the languages of the Member States in which the fund is registered. For information on investor rights and how to raise complaints please go to https://www.barings.com/guest/content/terms-and-conditions, which is available in English. Barings may terminate marketing at any time.

#### Copyright and Trademark

Copyright © 2024 Barings. Information in this document may be used for your own personal use, but may not be altered, reproduced or distributed without Barings' consent.

The Barings name and logo design are trademarks of Barings and are registered in U.S. Patent and Trademark Office and in other countries around the world. All rights are reserved.

## FOR PERSONS DOMICILED IN SWITZERLAND:

This is an advertising document.

The legal documents of the funds (prospectus, key investor information document and semi-annual or annual reports) can be obtained free of charge from the representatives named below.

For the sub-funds of Barings Umbrella Fund plc, the representative is UBS Fund Management (Switzerland) AG, Aeschenvorstadt 1, 4051 Basel and the paying agent is UBS Switzerland AG, Bahnhofstrasse 45, 8001 Basel.

For sub-funds of all other Barings UCITS, the representative and paying agent is BNP Paribas Securities Services, Paris, Successale de Zurich, Selnaustrasse 16, 8002 Zurich